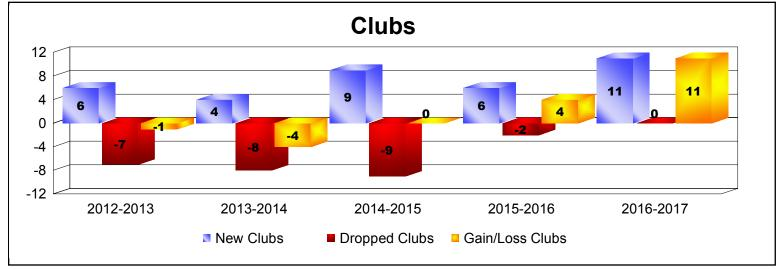
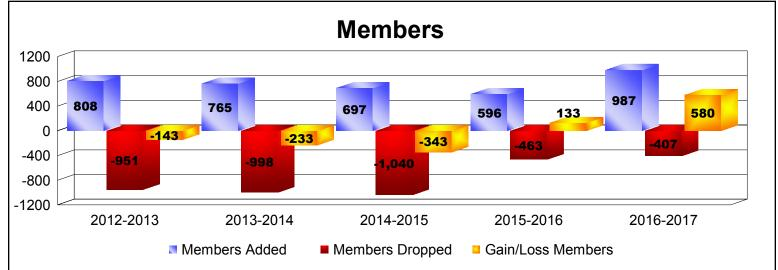
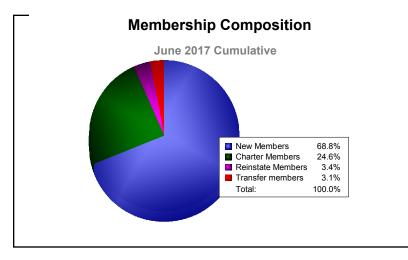
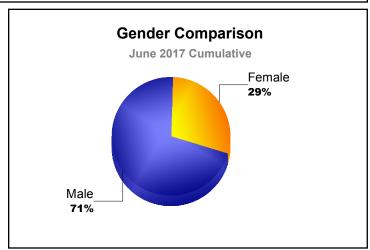
District 321A2 As of June 2017 Cumulative

Year	New Clubs	Dropped Clubs	Gain/ Loss Clubs	New Members	Charter Members	Reinstate Members	Transfer Members	Total Member Added	Total Members Dropped	Gain/ Loss Members
2012-2013	6	-7	-1	610	151	42	5	808	-951	-143
2013-2014	4	-8	-4	438	191	122	14	765	-998	-233
2014-2015	9	-9	0	297	258	121	21	697	-1040	-343
2015-2016	6	-2	4	384	164	39	9	596	-463	133
2016-2017	11	0	11	679	243	34	31	987	-407	580
Average	7	-5	2	482	201	72	16	771	-772	-1









MBR0065 Page 1 of 1 7/21/2017 12:50:15PM